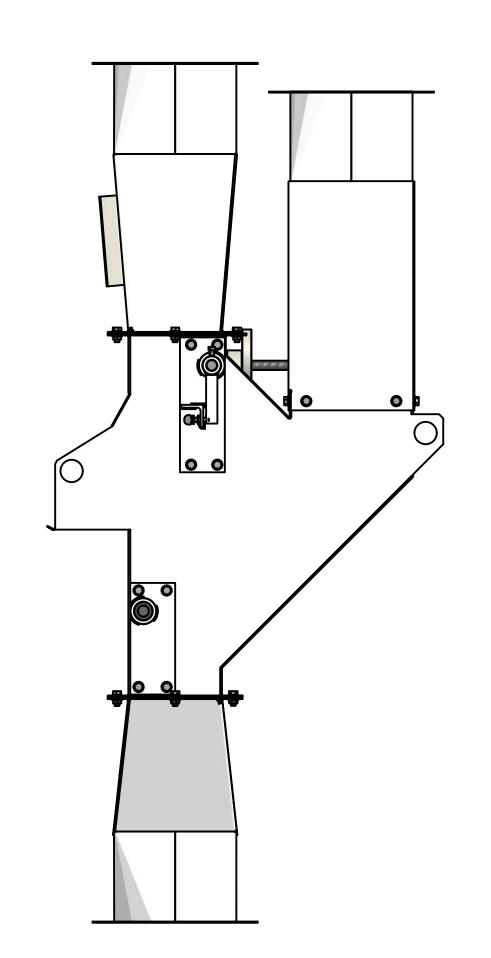
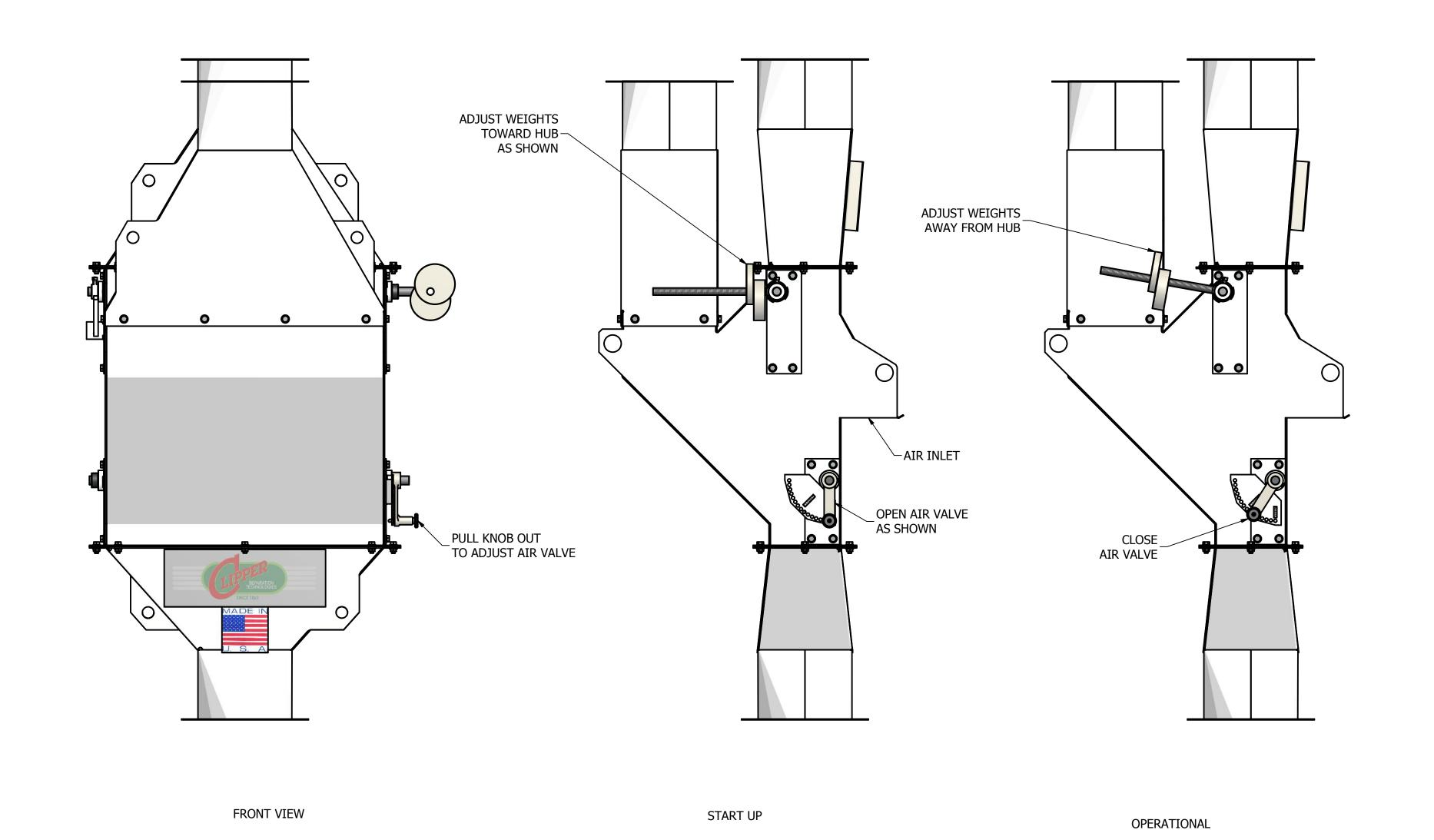
8/10/2011 3:54:07 PM Last Saved By dmjohnson

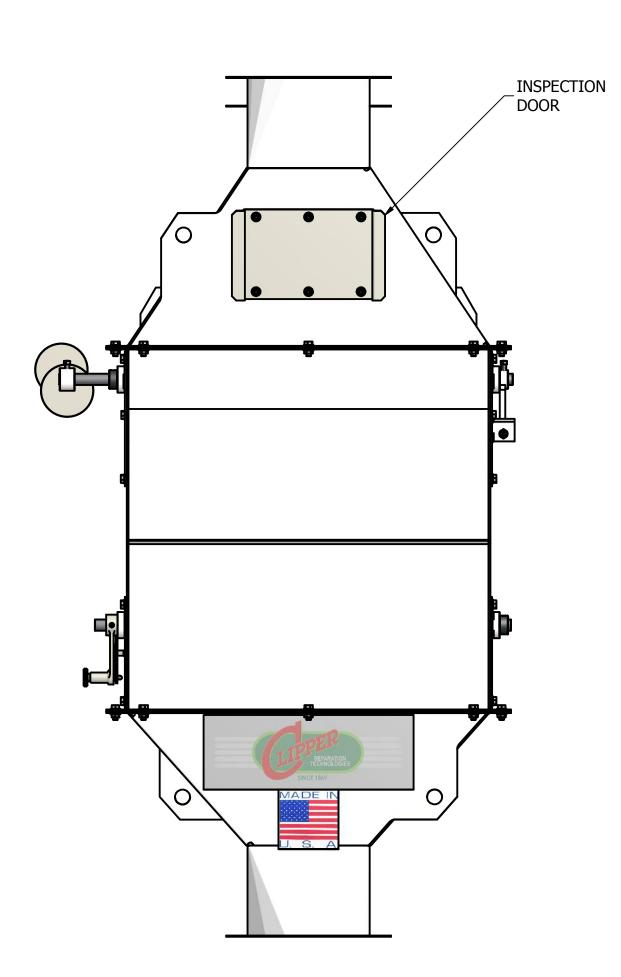
Reference File: C:\Inventor Workspace\Inventor
Files\Clipper\F00114200-4299\F00114260.iam

REVISION HISTORY

REV ECN DESCRIPTION DATE APPROVED
A F110178 RELEASE, REPLACES F99960539 8/10/2011 dmjohnson







NOTES:

- 1. DO NOT SCALE FROM DRAWING.
- 2. START UP/OPERATION PROCEDURE:
- a. ADJUST FLOW GATE COUNTERWEIGHTS TOWARD HUB.
- b. FULLY OPEN AIR VALVE. PULL KNOB OUT TO ADJUST.
- c. START GRAIN FLOW AT MAXIMUM FLOW RATE.
- d. GRADUALLY MOVE AIR VALVE TOWARD THE CLOSED POSITION, UNTIL GRAIN BACKS UP AND OUT OF THE AIR INLET.
- e. OPEN AIR VALVE FROM ITS 'STEP d' POSITION UNTIL GRAIN FLOWS THROUGHT THE CLEANER WITHOUT OBSTRUCTION.
- f. PROPER AIR VALVE ADJUSTMENT PREVENTS AIR FROM BEING PULLED FROM THE GRAIN OUTLET AND AROUND THE GRAIN, INSTEAD OF THROUGH THE GRAIN.
- g. MOVE THE FLOW GATE WEIGHTS OUTWARD ON THE THREADED ROD UNTIL PRESSURE FROM THE GATE SPREADS THE GRAIN ACROSS THE ENTIRE WIDTH OF THE CLEANER. DO NOT OVER-ADJUST OR GRAIN WILL BACK UP IN THE INLET.
- h. ADJUST HOUSE FAN AIR SLIDE GATE. LISTEN TO GRAIN RATTLING IN PIPE AND OBSERVING CYCLONE DISCHARGE.

This drawing is the property of the A.T.	CAD						
Ferrell Company, Inc and must be returned	NO MANUAL CHANGES	SEPARATION TECHNOLOGIES					
immediately upon equest. No part of this	TOLERANCES EXCEPT AS						
drawing may be	NOTED	DIVISION OF A. T. FEF	RRELL CO		SINCE	BLU	FFTON, INDIANA - USA
eproduced, stored in a		FINISH:			SCALE:	DRAWN BY:	APPROVED BY:
retrieval system or	$xxx \pm .005$ $xx \pm .030$	NONE			0.16:1	dmjohnson	DMJ
ransmitted in any form	FRACTIONAL:	TITLE:					
or by any means, without prior written consent of the A.T. Ferrell Company, Inc	± 1/32	AIR CLEANER ASSY, VERTICAL, #24					
	ANGULAR:	DATE:	SIZE:	PART NUMBER	₹:		SHEET:
	± 1/2°	8/10/2011	D	F	0011426	50-OR	1 of 1

4