7/9/2018 9:55:20 AM Last Saved By samelching

F150001

F180059

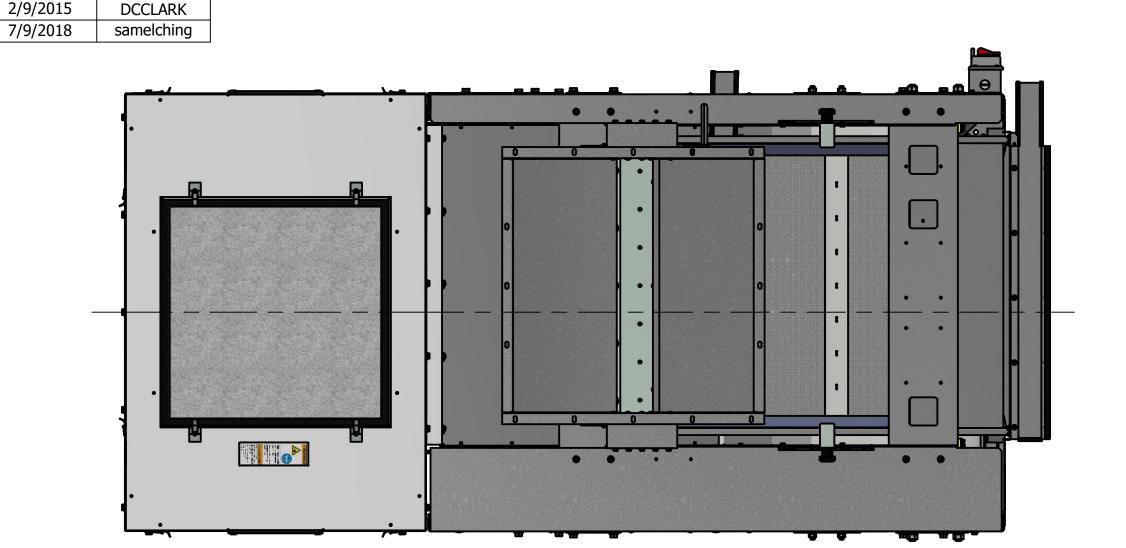
REVISION HISTORY DESCRIPTION ECN DATE APPROVED 4/25/2012 F120019 RELEASED DCCLARK 4/12/2013 F130059 ADDED INFORMATION ON FAN DUCT TRANSITION AND AUGER DCCLARK CHANGED NOTE, LIFTING WITH AUGER F140154 9/26/2014 DCCLARK

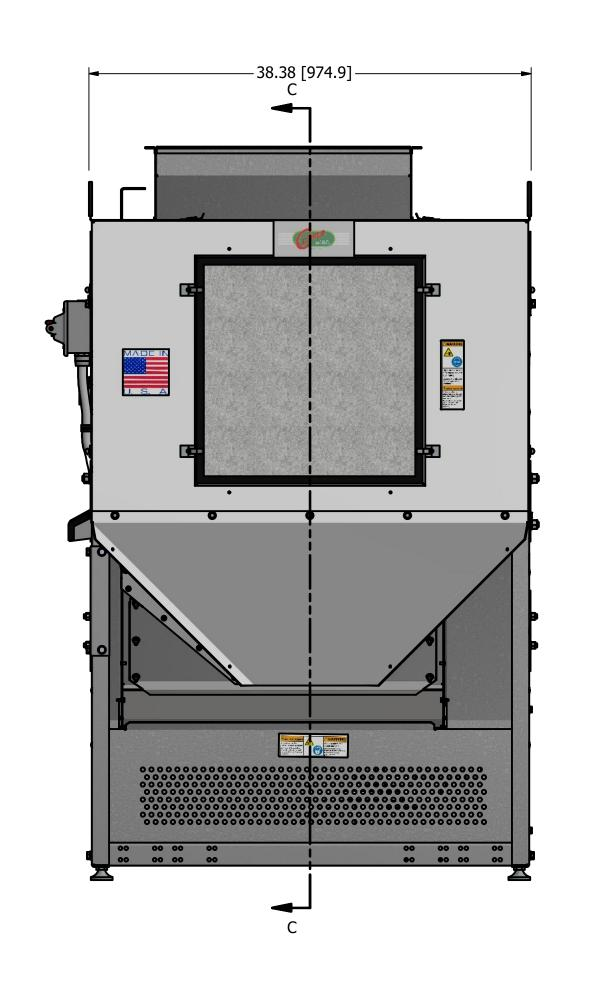
CHANGED STANDARD AUGER F60009200 STEEL AUGER TO F60009204 POLY AUGER

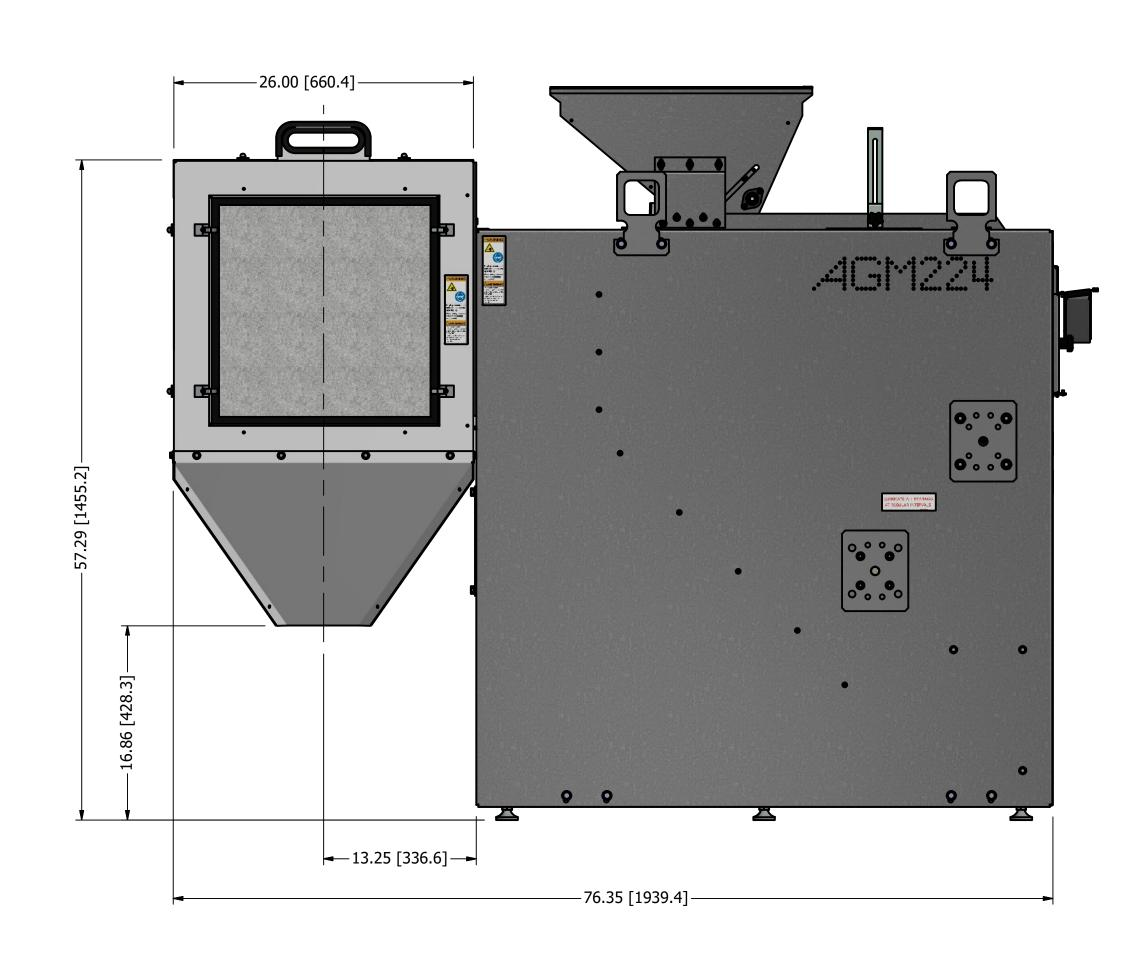
SHEETS 6 & 7 ADDED

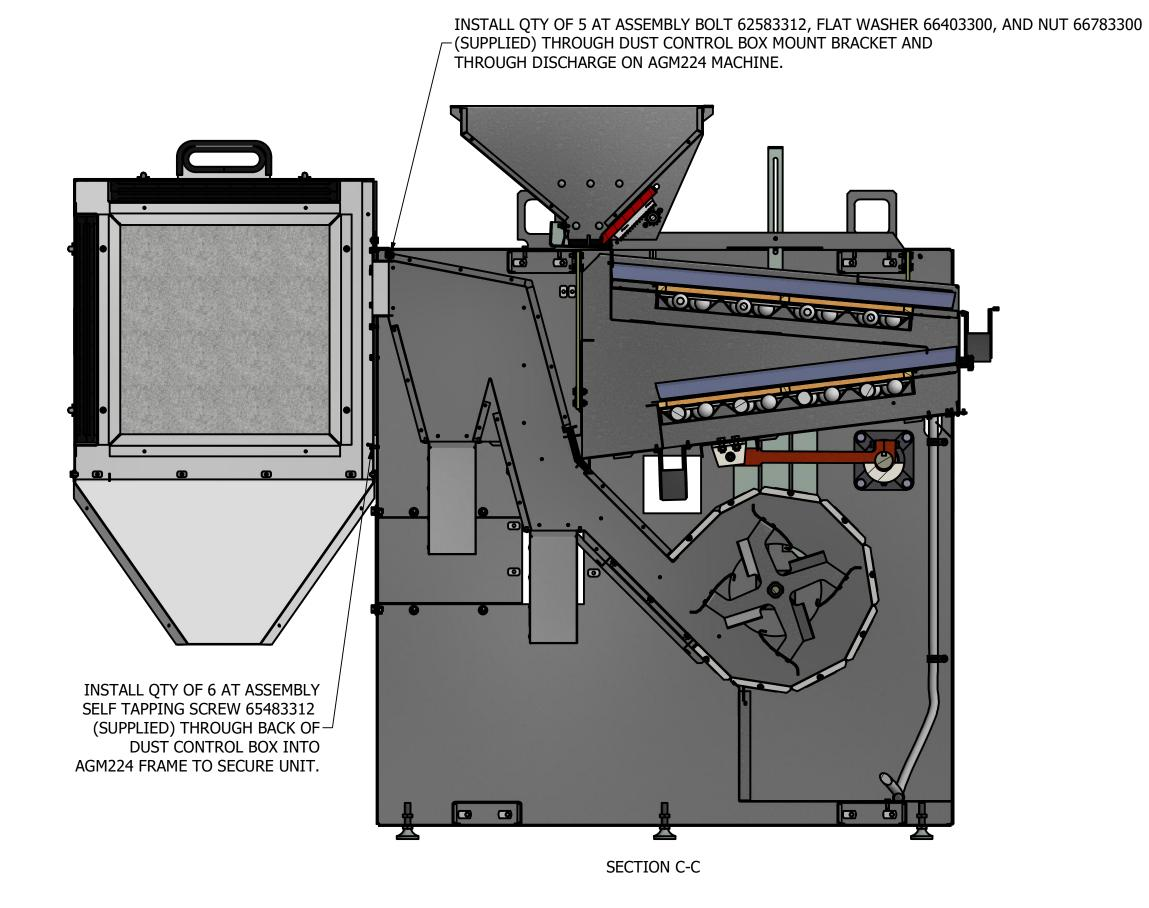
Reference File: D:\Inventor Workspace\Inventor Files\Clipper\F60000200-0299\F60000200.iam

2/9/2015









1. DO NOT SCALE FROM DRAWING. 2. ITEMS DENOTED BY A ASTERISK \* ARE LINE ITEMS

3. LEVELING FEET NOT SHIPPED ATTACHED. USE OF LEVELING FEET OPTIONAL.

4. \*\*MACHINE MUST BE LEVELED FOR OPTIMAL PERFORMANCE\*\* 5. \*\*FASTENING TO FLOOR RECOMMENDED WITH BAGGING AUGER\*\*

6. APPLICATION OF FEET AFFECTS OVERALL HEIGHT OF MACHINE.

7. ALTERNATIVE UNITS [X.X] IN MILLIMETERS.

8. MACHINE WEIGHT LESS STAND, AUGER, AND SURGE HOPPER: 750 LBS / 340 KG.

9. 0.50" [12.7] TOTAL THROW, SHOE.

10. FAN AIR DISCHARGE: 1440 CFM / 40.5 CMM MAXIMUM.

11. SIX 1/2-13 GRADE 5 BOLTS RECOMMENDED TO LAG FRAME THRU FLOOR JOISTS.

12. RECOMMENDED MAINTENANCE CLEARANCE FROM FRAME: 36.00" [915] AT FRONT & SIDES, 12.00" [305] AT REAR. 13. FUSED DISCONNECT REQUIRED PRIOR TO MACHINE MOUNTED SWITCH BOX.

14. MOTOR WITH SWITCH: 3/4 HP 1Ø 60 HZ 115/208/230 VOLT TEFC, MANUAL THERMAL RESET, FULL LOAD AMPS 8.2/5.4/4.1

16. MOTOR WITHOUT SWITCH: 3/4 HP 1Ø 60 HZ 115/230 VOLT XPFC, U.L. & CSA APPROVED CLASS I, GROUP D, CLASS II, GROUP F & G, T4, FULL LOAD AMPS 10.6/5.3.

18. MOTOR WITHOUT SWITCH: 3/4 HP 3Ø 60 HZ 575 VOLT TEFC, FULL LOAD AMPS 1.2.

15. MOTOR WITH SWITCH: 3/4 HP 1Ø 50 HZ 110/220 VOLT TEFC, MANUAL THERMAL RESET, FULL LOAD AMPS 11.8/5.9.

17. MOTOR WITHOUT SWITCH: 3/4 HP 3Ø 60 HZ 208/230/460 VOLT TEFC, FULL LOAD AMPS 3.2/3.0/1.5. 19. MOTOR WITHOUT SWITCH: 3/4 HP 3Ø 50 HZ 220/380/440 VOLT TEFC, FULL LOAD AMPS 2.8/1.6/1.4.

**DUST CONTROL BOX** 

DIVISION OF A.T.FERRELL COMPANY 1440 S ADAMS ST BLUFFTON, INDIANA 46714 - USA

This drawing is the property of the A.T. Ferrell Company, Inc and must be returned immediately upon request. No part of this drawing may be reproduced, stored in a retrieval system or transmitted in any form or by any means, without prior written consent of the A.T. Ferrell Company, Inc

PH: 260-824-3400 FAX: 260-824-5463 samelching CLEANER ASSY, RH & CENTER, AGM224 FRACTIONAL:

XX ± .030 ± 1/3: XXX ± .005 ANGULAR: XXXX ± .001 ± 1/2

CAD NO MANUAL SCALE: 1:10 7 OF 7 F60000200-I 1:10