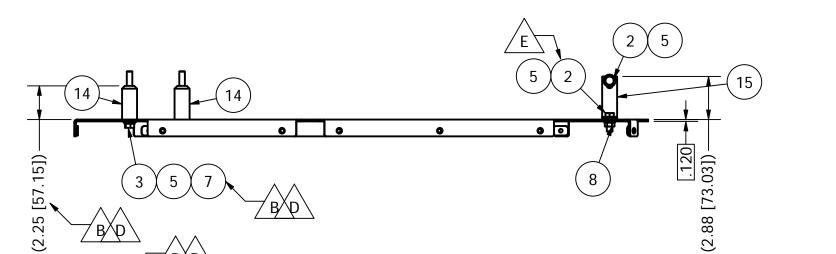
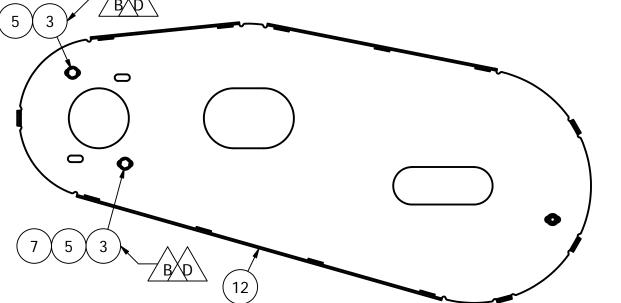
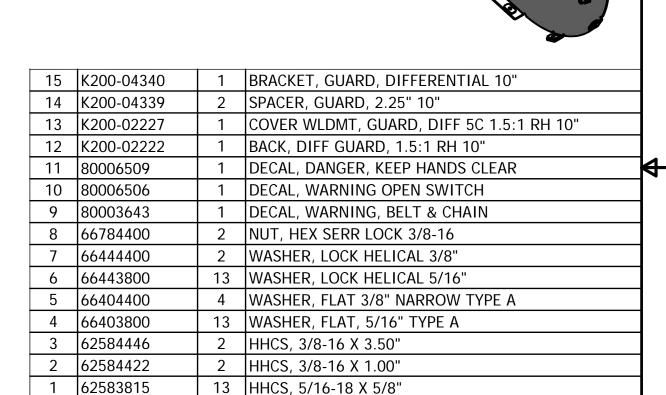
		2	<u> </u>	
		REVISION HISTORY		
REV	ECN	DESCRIPTION	DATE	APPROVED
Α	K990051	62584442 WAS 62584446	7/17/1999	dmjohnson
В	K990056	62584449 WAS 62584442, 2.75 WAS 2.00"	8/3/1999	dmjohnson
С	K070187	REDRAWN INVENTOR, ADD SHEETS 2 & 3	1/12/2008	dmjohnson
D	K080033	62584447 & K200-04339 WAS 62584449 & K200-04344	3/15/2008	dmjohnson
Ε	K080221	62583817 REPLACED IT WITH 62584422	12/11/2008	SH
F	K100264	ADD 80003643, 80006506 & 80006509	12/7/2010	dmiohnson





BACK INSTALLATION 217 BEARING HOUSING
---------------------------------------

	Ferrell Company
	and must be reti
	immediately u
	request. No part
	drawing may
	reproduced, store
NOTES:	retrieval syster
	transmitted in an
1. DO NOT SCALE FROM DRAWING.	or by any mea
2. SEE SHEET 2 FOR BACK INSTALLATION TO 215 BEARING HOUSING.	without prior wr
3. SEE SHEET 3 FOR COMPLETE ASSEMBLY.	consent of the
0. 022 0.122	



property of the A.T. any, Inc eturned upon art of this y be ored in a DECIMAL: tem or FRACTIONAL: eans, written consent of the A.T.

Ferrell Company, Inc.

This drawing is the

12

CAD NO MANUAL **CHANGES TOLERANCES** EXCEPT AS NOTED DIVISION OF A. T. FERRELL COMPANY

NONE

QTY

ITEM | PART NUMBER |

 $xxx \pm .005$ 

 $xx \pm .030$ 

ATERIALS PROCESSING & RECOVERY **SINCE 1869** BLUFFTON, INDIANA - USA DRAWN BY: APPROVED BY: dmjohnson 0.16:1 DMJ

SHEET:

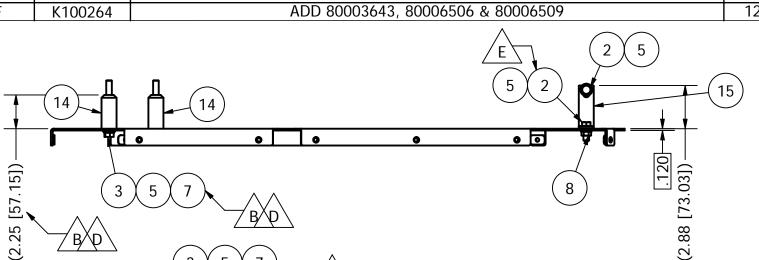
1 of 3

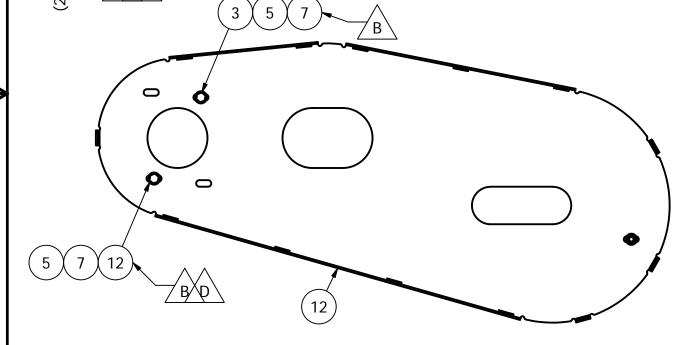
**DESCRIPTION** 

SCALE 1/8

GUARD ASSY, DIFFERENTIAL RH 5C 1.5:1, 10" PART NUMBER: ANGULAR: DATE: SIZE: 1/6/2008 ± 1/2° K100-00314

**REVISION HISTORY REV** ECN **DESCRIPTION** DATE **APPROVED** 7/17/1999 K990051 62584442 WAS 62584446 dmjohnson Α 62584449 WAS 62584442, 2.75 WAS 2.00" В K990056 8/3/1999 dmjohnson REDRAWN INVENTOR, ADD SHEETS 2 & 3 1/12/2008 K070187 dmjohnson 3/15/2008 D K080033 62584447 & K200-04339 WAS 62584449 & K200-04344 dmjohnson K080221 62583817 REPLACED IT WITH 62584422 12/11/2008 SH K100264 ADD 80003643, 80006506 & 80006509 12/7/2010 dmjohnson





BACK INSTALLATION 215 BEARING HOUS	NG	
------------------------------------	----	--

This drawing is the property of the A.T. Ferrell Company, Inc. and must be returned immediately upon request. No part of this drawing may be reproduced, stored in a DECIMAL: retrieval system or transmitted in any form FRACTIONAL: or by any means, without prior written consent of the A.T. Ferrell Company, Inc.

12

CAD NO MANUAL CHANGES **TOLERANCES** EXCEPT AS NOTED

K200-04340

K200-04339

K200-02227

K200-02222

80006509

80006506

80003643

66784400

66444400

66443800

66404400

66403800

62584446

62584422

62583815

ITEM | PART NUMBER

15

14 13

12

11

10

9

8

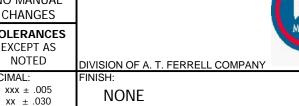
7

6 5

4

3

2



2

13

2

13

QTY



**DESCRIPTION** 

BRACKET, GUARD, DIFFERENTIAL 10"

DECAL, DANGER, KEEP HANDS CLEAR

WASHER, FLAT 3/8" NARROW TYPE A

BACK, DIFF GUARD, 1.5:1 RH 10"

DECAL, WARNING OPEN SWITCH

DECAL, WARNING, BELT & CHAIN

NUT, HEX SERR LOCK 3/8-16

WASHER, LOCK HELICAL 3/8"

WASHER, LOCK HELICAL 5/16"

WASHER, FLAT, 5/16" TYPE A

HHCS, 3/8-16 X 3.50"

HHCS, 3/8-16 X 1.00"

HHCS, 5/16-18 X 5/8"

COVER WLDMT, GUARD, DIFF 5C 1.5:1 RH 10"

SPACER, GUARD, 2.25" 10"

SCALE 1/8

GUARD ASSY, DIFFERENTIAL RH 5C 1.5:1, 10"

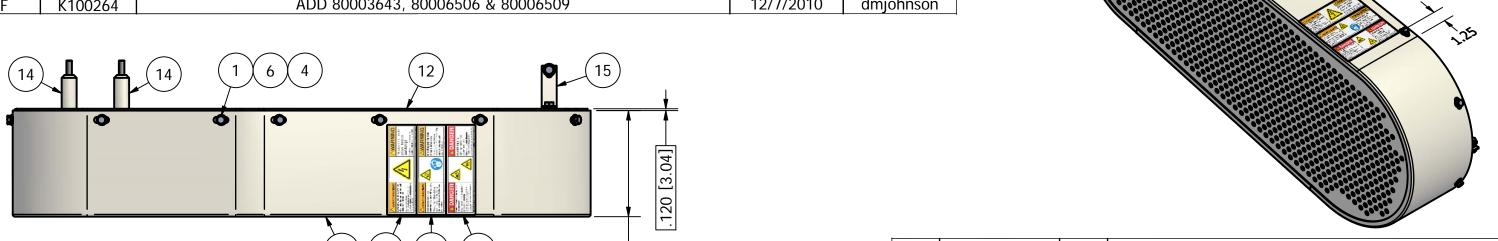
ANGULAR: PART NUMBER: DATE: SIZE: SHEET: 1/6/2008 ± 1/2° В K100-00314 2 of 3

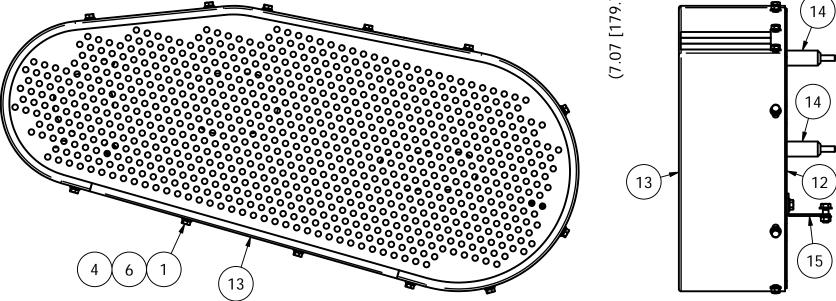
## NOTES:

- 1. DO NOT SCALE FROM DRAWING.
- 2. SEE SHEET 2 FOR BACK INSTALLATION TO 217 BEARING HOUSING.
- 3. SEE SHEET 3 FOR COMPLETE ASSEMBLY.



		2	<u> </u>	
		REVISION HISTORY		
REV	ECN	DESCRIPTION	DATE	APPROVED
Α	K990051	62584442 WAS 62584446	7/17/1999	dmjohnson
В	K990056	62584449 WAS 62584442, 2.75 WAS 2.00"	8/3/1999	dmjohnson
С	K070187	REDRAWN INVENTOR, ADD SHEETS 2 & 3	1/12/2008	dmjohnson
D	K080033	62584447 & K200-04339 WAS 62584449 & K200-04344	3/15/2008	dmjohnson
E	K080221	62583817 REPLACED IT WITH 62584422	12/11/2008	SH
F	K100264	ADD 80003643, 80006506 & 80006509	12/7/2010	dmjohnson





11	80006509	1	DECAL, DANGER, KEEP HANDS CLEAR
10	80006506	1	DECAL, WARNING OPEN SWITCH
9	80003643	1	DECAL, WARNING, BELT & CHAIN
15	K200-04340	1	BRACKET, GUARD, DIFFERENTIAL 10"
14	K200-04339	2	SPACER, GUARD, 2.25" 10"
13	K200-02227	1	COVER WLDMT, GUARD, DIFF 5C 1.5:1 RH 10"
12	K200-02222	1	BACK, DIFF GUARD, 1.5:1 RH 10"
8	66784400	2	NUT, HEX SERR LOCK 3/8-16
7	66444400	2	WASHER, LOCK HELICAL 3/8"
6	66443800	13	WASHER, LOCK HELICAL 5/16"
5	66404400	4	WASHER, FLAT 3/8" NARROW TYPE A
4	66403800	13	WASHER, FLAT, 5/16" TYPE A
3	62584446	2	HHCS, 3/8-16 X 3.50"
2	62584422	2	HHCS, 3/8-16 X 1.00"
1	62583815	13	HHCS, 5/16-18 X 5/8"
ITEM	PART NUMBER	QTY	DESCRIPTION

## is the e A.T. ny, Inc eturned upon rt of this y be ored in a em or any form eans, written e A.T. CAD NO MANUAL CHANGES TOLERANCES EXCEPT AS NOTED DECIMAL: xxx ± .005 xx ± .030 FRACTIONAL: ± 1/32 ANGULAR:

Ferrell-R

MATERIALS PROCESSING 8

SINCE 1869

SINCE 1869

SCALE: DRAWN BY: APPROVED BY:

0.16:1 dmjohnson DMJ

SHEET:

3 of 3

SCALE 1/8

or by any means, without prior written consent of the A.T. Ferrell Company, Inc  $\pm 1/32$  GUARD ASSY, DIFFERENTIAL RH 5C 1.5:1, 10" ANGULAR: SIZE: PART NUMBER:  $\pm 1/2$  1/6/2008 B K100-00314

NONE

NOTES:

- 1. DO NOT SCALE FROM DRAWING.
- 2. SEE SHEET 1 FOR BACK INSTALLATION TO 217 BEARING HOUSING.
- 3. SEE SHEET 2 FOR BACK INSTALLATION TO 215 BEARING HOUSING.

COMPLETE ASSEMBLY