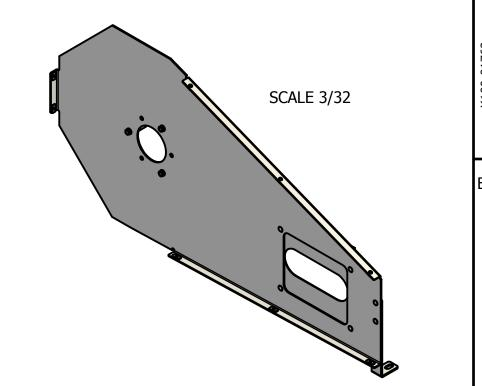
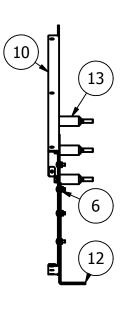
2		

REVISION HISTORY						
REV	ECN	DESCRIPTION	DATE	APPROVED		
Α	K990067	RELEASE	8/23/1999	dmjohnson		
В	K990067	ADD SHEETS 2 & 3, DEL 65683812(8), 66083300(6), 66403300(6), 66404400(3), 66443300(6), ADD 62583815(8), 66403800(8), 66443800(8) & 66783300(6)	1/23/2008	dmjohnson		
С	K110188	ADD 80003643 & 80006509	8/18/2011	dmjohnson		



(2.25 [57.15])-	5 2	2 5 10		
(2.25	2	2 (5)		
		2 (5)	10	
(26.00 [660.40])	\\\\\\\\\\\\\\\\\\\\\\\\\\\\\\\\\\\\\\			_
-(26.00				0
<u> </u>		<b>^</b>		
-	5 2 BACK IN	(50.94 [1293.8 STALLATION, 217 BE		-



	<b>A</b> D I	~	2 200.12.11011
ITEM	1 PART NUMBER OTY		DESCRIPTION
1	62583815 8		HHCS, 5/16-18 X 5/8"
2	62584449 3		HHCS, 3/8-16 X 3.75"
3	66403800 8		WASHER, FLAT, 5/16" TYPE A
4	66443800	8	WASHER, LOCK HELICAL 5/16"
5	66444400 3		WASHER, LOCK HELICAL 3/8"
6	66783300	6	NUT, HEX SERR LOCK 1/4-20
7	80003643	2	DECAL, WARNING, BELT & CHAIN
8	80006509	2	DECAL, DANGER, KEEP HANDS CLEAR
9	K200-02877	1	GUARD, MOTOR SHEAVE, DRIVE GUARD SINGLE 10"
10	K200-02891	1	BACK, DRIVE GUARD, SINGLE RH VF 10"
11	K200-02894	1	COVER WLDMT, GUARD, DRIVE, SINGLE RH VF, 10"
12	K200-04151 1		BRACKET, SUPPORT, DRIVE GUARD, SGL, 10"
13	K200-04339 3		SPACER, GUARD, 2.25" 10"

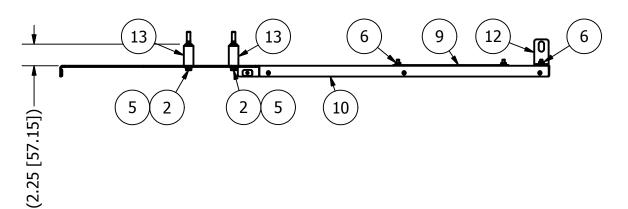
This drawing is the	CAD		•				
property of the A.T.	CAD				Tomas and the same		
Ferrell Company, Inc and	NO MANUAL			<b>/</b>	errell-	Ross	
must be returned	CHANGES						
immediately upon	TOLERANCES			MA	TERIALS PROCESSIN	G & RECOVERY	
request. No part of this	EXCEPT AS						
<u>drawing may be</u>	NOTED	DIVISION OF A. T. FER	RELL COMP	ANY	SINCE 18	69 <u>BL</u>	UFFTON, INDIANA - USA
reproduced, stored in a		FINISH:			SCALE:	DRAWN BY:	APPROVED BY:
retrieval system or	$xxx \pm .005$ $xx \pm .030$	NONE			1:10	dmjohnson	DMJ
transmitted in any form	FRACTIONAL:	TITLE:				_	
or by any means,	± 1/32	GUARD ASS	SY. DRI	VE, SINGL	E RH VF. 1	0"	
without prior written				· · · · · · · · · · · · · · · · · · ·	, .		CUEET.
consent of the A.T.	ANGULAR:	<u>DATE:</u>		PART NUMBER:	14400 04		SHEET:
Ferrell Company, Inc	± 1/2~	1/20/2008	В		K100-01	762	1 of 3

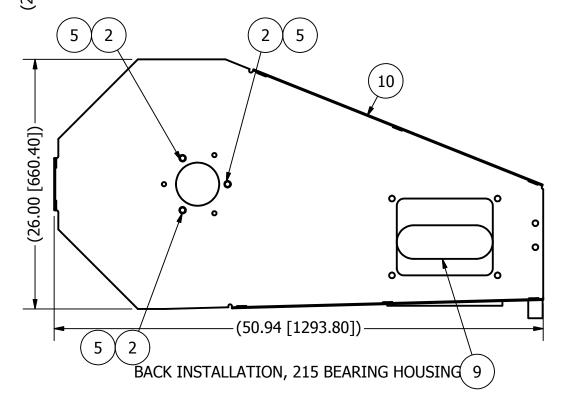
## NOTES:

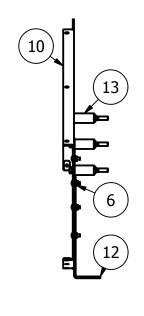
- 1. DO NOT SCALE FROM DRAWING.
- 2. SEE SHEET 2 FOR BACK INSTALLATION TO 215 BEARING HOUSING.
- 3. SEE SHEET 3 FOR COMPLETE ASSEMBLY.
- 4. ALTERNATIVE UNITS [X.X] IN MILLIMETERS.

2		

REVISION HISTORY						
REV	ECN	DESCRIPTION	DATE	APPROVED		
Α	K990067	RELEASE	8/23/1999	dmjohnson		
В	K990067	ADD SHEETS 2 & 3, DEL 65683812(8), 66083300(6), 66403300(6), 66404400(3), 66443300(6), ADD 62583815(8), 66403800(8), 66443800(8) & 66783300(6)	1/23/2008	dmjohnson		
С	K110188	ADD 80003643 & 80006509	8/18/2011	dmjohnson		







This drawing is the

Ferrell Company, Inc

13	K200-04339	3	SPACER, GUARD, 2.25" 10"
12	K200-04151	1	BRACKET, SUPPORT, DRIVE GUARD, SGL, 10"
11	K200-02894	1	COVER WLDMT, GUARD, DRIVE, SINGLE RH VF, 10"
10	K200-02891	1	BACK, DRIVE GUARD, SINGLE RH VF 10"
9	K200-02877	1	GUARD, MOTOR SHEAVE, DRIVE GUARD SINGLE 10"
8	80006509	2	DECAL, DANGER, KEEP HANDS CLEAR
7	80003643	2	DECAL, WARNING, BELT & CHAIN
6	66783300	6	NUT, HEX SERR LOCK 1/4-20
5	66444400	3	WASHER, LOCK HELICAL 3/8"
4	66443800	8	WASHER, LOCK HELICAL 5/16"
3	66403800	8	WASHER, FLAT, 5/16" TYPE A
2	62584449	3	HHCS, 3/8-16 X 3.75"
1	62583815 8		HHCS, 5/16-18 X 5/8"
ITEM	M PART NUMBER QTY		DESCRIPTION
	Δ D		

K100-01762

SCALE 1/10

2 of 3

## NOTES:

- 1. DO NOT SCALE FROM DRAWING.
- 2. SEE SHEET 1 FOR BACK INSTALLATION TO 217 BEARING HOUSING.
- 3. SEE SHEET 3 FOR COMPLETE ASSEMBLY.
- 4. ALTERNATIVE UNITS [X.X] IN MILLIMETERS.

CAD property of the A.T. errell Company, Inc and NO MANUAL must be returned **CHANGES** immediately upon TOLERANCES equest. No part of this EXCEPT AS SINCE 1869 NOTED drawing may be DIVISION OF A. T. FERRELL COMPANY BLUFFTON, INDIANA - USA reproduced, stored in a SCALE: RAWN BY: APPROVED BY:  $xxx \pm .005$  $xx \pm .030$ NONE 1:10 dmjohnson retrieval system or DMJ ransmitted in any form RACTIONAL: or by any means, GUARD ASSY, DRIVE, SINGLE RH VF, 10"  $\pm 1/32$ without prior written NGULAR: PART NUMBER: SHEET: consent of the A.T.

В

1/20/2008

± 1/2~

2

8/18/2011 3:45:11 PM Last Saved By dmjohnson

Reference File: C:\Inventor Workspace\Inventor Files\Ferrell-Ross\K100-01700-1799\K100-01762.iam

TimeStamp **REVISION HISTORY ECN** DATE **APPROVED REV** DESCRIPTION 8/23/1999 K990067 **RELEASE** dmjohnson Α ADD SHEETS 2 & 3, DEL 65683812(8), 66083300(6), 66403300(6), 66404400(3), K990067 1/23/2008 dmjohnson В 66443300(6), ADD 62583815(8), 66403800(8), 66443800(8) & 66783300(6) ADD 80003643 & 80006509 8/18/2011 dmjohnson K110188 C 10 **ADJUST TO** 10 FIT MOTOR 9 11 8 12 12 K200-04339 13 SPACER, GUARD, 2.25" 10" 12 K200-04151 BRACKET, SUPPORT, DRIVE GUARD, SGL, 10" 11 K200-02894 COVER WLDMT, GUARD, DRIVE, SINGLE RH VF, 10" **COMPLETE ASSEMBLY** K200-02891 BACK, DRIVE GUARD, SINGLE RH VF 10" 10 1 SCALE 1/10 K200-02877 GUARD, MOTOR SHEAVE, DRIVE GUARD SINGLE 10" 80006509 DECAL, DANGER, KEEP HANDS CLEAR 80003643 DECAL, WARNING, BELT & CHAIN 66783300 6 NUT, HEX SERR LOCK 1/4-20 66444400 WASHER, LOCK HELICAL 3/8" 66443800 WASHER, LOCK HELICAL 5/16" WASHER, FLAT, 5/16" TYPE A 66403800 HHCS, 3/8-16 X 3.75" 62584449 62583815 HHCS, 5/16-18 X 5/8" ITEM PART NUMBER OTY **DESCRIPTION** This drawing is the CAD property of the A.T. errell Company, Inc and NO MANUAL **CHANGES** must be returned VIEW A-A immediately upon **TOLERANCES** equest. No part of this EXCEPT AS **SINCE 1869** NOTED drawing may be <u>DIVISION OF A. T. FERRELL COMP</u>ANY BLUFFTON, INDIANA - USA eproduced, stored in a APPROVED BY: NOTES:  $xxx \pm .005$  $xx \pm .030$ NONE dmiohnson retrieval system or 1:10 DMJ 1. DO NOT SCALE FROM DRAWING. ransmitted in any form RACTIONAL: 2. SEE SHEET 1 FOR BACK INSTALLATION TO 217 BEARING HOUSING. or by any means, GUARD ASSY, DRIVE, SINGLE RH VF, 10"  $\pm 1/32$ 3. SEE SHEET 2 FOR BACK INSTALLATION TO 215 BEARING HOUSING. without prior written NGULAR: PART NUMBER:

consent of the A.T.

Ferrell Company, Inc

4. ALTERNATIVE UNITS [X.X] IN MILLIMETERS.

K100-01762

3 of 3

В

1/20/2008

± 1/2~